Form 18406 January, 1930 PRINTED IN U. S. A.

LIST of PARTS



MACHINE No. 148-5

THE SINGER MANUFACTURING COMPANY

From the library of: Superior Sewing Machine & Supply LLC

COPYRIGHT, U. S. A.
1922, 1923, 1926, 1927 AND 1930
BY THE SINGER MANUFACTURING CO.
ALL RIGHTS RESERVED FOR ALL COUNTRIES

INDEX

	PAGE
Accessories	20
BELT GUARD	20
FOOT LIFTER PARTS	20
Iron Base	19
Machine No. 148-5	7
Numerical List of Parts	23
Parts Required to Change Gauge of Machine	22
THREAD UNWINDER	21

INSTRUCTIONS FOR ORDERING

In ordering from this list, use ONLY the part NUMBER in the FIRST column.

The number stamped on a Sewing Machine part is in every case the number of the single part only.

Every combination of parts sent out as such has its specific number, which, although not stamped on the parts, must be used when ordering the combination.

Each number always indicates the SAME PART in whatever list it appears, or for whatever machine.

The letters after some of the numbers indicate the style of finish only, as follows:

A—Hardened, Polished, Nickel Plated and Buffed B—Polished, Nickel Plated and Buffed

C-Hardened Only D-Polished Only

E-Soft, Not Polished F—Hardened and Polished

H-Blued

J-Nickel Plated Only

K-Hardened and Nickel Plated

L—Brass Plated

M—Oxidized

N—Japanned, Dull P—Japanned, Bright

R-Merlized

T-Copper Plated

T. A.-Hardened, Polished, Copper and Nickel Plated and Buffed

T. B.—Copper and Nickel Plated and Polished T. J.—Copper and Nickel Plated Only

T. K.—Hardened, Copper and Nickel Plated

T. M.—Copper Plated and Oxidized
T. L.—Copper and Brass Plated
U—Zinc Plated

V-Silver Plated

W-Polished and Nickel Plated

Z-Chromium Plated

Z. B.—Polished, Nickel Plated, Buffed and Chromium Plated Z. J.—Nickel and Chromium Plated

These letters MUST BE USED when they appear in the list; and AFTER the number as in the list.

In this series:

1 to 1500 and 50001 to 51500 are Screw Numbers 1501 to 1800 and 51501 to 51800 are Nut Numbers 1801 to 2000 and 51801 to 52000 are Roller Numbers 2001 to 50000 and 52001 and upward are numbers of Machine Parts


The figures in the second column refer only to the plates, illustrating the parts, and are NOT TO BE USED in ordering.

Parts marked with an asterisk (*) are furnished only when repairs are made at factory.

When ordering parts which differ as to Gauge (the distance between seams) the Gauge, as well as the Number must be given on order.

LIST OF PARTS COMPLETE

FOR



MACHINE No. 148-5

FOR SEAM COVERING ON KNIT GOODS, UNDERWEAR, ETC.
TWO NEEDLES ONE LOOPER, GAUGES 1/8, 3/16 AND 1/4
INCHES. DROP FEED, FOOT LIFTER.

FORMERLY 148 SV 3 MACHINE

NO.	PLATE				NAM	Œ	
*128001		Arm.					
54913	9119						
54914							os. 1538D,
							6 and two
		14	43p				
54915	9101	Arm	Back	Cover	Latch	with 9)11E
50223	D 9117	"	"	"	"	Hinge	Screw
911:	Е 9101	"	"	"	"	Screw	Stud
1538	p 9101	"	"	"	"	. "	" Thumb
		N	ut				
54916	9101						
1443	p 9101	"	"	"	"	Screv	v
54897	9101	"	Oil C	up			

NO. PLATE	
128002 9119	Arm Rock Shaft
128003 9101	" " Bushing (back)
437c 9118	" " " Set
	Screw
128004 9101	Arm Rock Shaft Bushing (front)
888c 9118	" " " Set
	Screw
54919 9101	Arm Rock Shaft Bushing (intermediate)
50224c 9118	" " " " " "
	Set Screw
54921 9101	Arm Rock Shaft Collar with two 456c
456c 9101	" " Set Screw
128262 9122	" " Crank (back) with two
	50083c, for 128264
128006 9122	Arm Rock Shaft Crank (back) with two
120000 0122	50083c, for 128021
50083c 9142	Arm Rock Shaft Crank (back) Set Screw
128007 9109	" " (front) with two
120001 9109	
50135c 9142	50135c Arm Rock Shaft Crank (front) Set Screw
56016 9141	" Side Cover
	bide Cover
286p 9118	Inumb Screw
128264 9141	Crank Connecting Rod complete, Nos.
	217b, 1722E, 1723E, 54616, 54925,
	55034 and 128267
*54925	Crank Connecting Rod (rod only)
51043c 9122	" " Ball Screw Stud
1597E 9118	" " " " " "
	Nut
67425 9122	Crank Connecting Rod Ball Screw Stud
	Nut Lock Washer
*54612 —	Crank Connecting Rod Cap (lower)
896E 9117	" " " Connecting Rod Cap (lower)
030E 3117	
*100005	Screw
*128265	Crank Connecting Rod Cap (upper)
171E 9117	
	Screw
*54614	Crank Connecting Rod End Bearing
	(lower)
*128266	Crank Connecting Rod End Bearing
	(upper)
*54616	Crank Connecting Rod Head (lower)
	Nos. 54612, 54614 and two 896E
*128267 ——	Crank Connecting Rod Head (upper)
	Nos. 51043c, 128265, 128266 and two
	171E

NO.	PLATE	NAME
1722E	9122	Crank Connecting Rod Nut (lower)
1723E	9122	" " " (upper) " " Position Plate " " " "
55034	9101	" " Position Plate
	9117	
		Screw
*128276		Cylinder with 452c, 460c, 50150c, 54664,
		128032, 128033 and two 391p
54620	9101	Cylinder Dowel Pin
128341	9141	" End Cover
128342		Cylinder End Cover complete, Nos.
120012		128341, 128344, two 128013, three
		1231 _J and four 405 _D
128013	9101	Cylinder End Cover Lock Spring
		" " Screw
405D	9118	" " Slide (back)
*128343		" " Slide (back)
128344	9142	120010
		with 54627 and 128345
50999F	9117	Cylinder End Cover Slide (back) Stop
		Screw
*128345	-	Cylinder End Cover Slide (front)
54627	9102	" " " Hinge
		Pin
1231 _J	9118	Cylinder End Cover Slide (front) Screw
128277	9141	" Rock Shaft
128015	9102	" " Bushing (back)
1125c	9118	" " " Set
		Screw
128016	9102	Cylinder Rock Shaft Bushing (front)
220p	9117	" " " " Set
		Screw
128017	9102	Cylinder Rock Shaft Crank with two
120017	3102	1253c
1070-	0100	Cylinder Rock Shaft Crank Set Screw
1253c	9102	" " Connection with
128018	9102	128019, 128020 and two each 152E and
		175E
128332		Cylinder Rock Shaft Connection 128018
		with 128038, 128041 and 128277
128333		Cylinder Rock Shaft Connection 128332
		with 128045, 128122 and 128340
*128019		Cylinder Rock Shaft Connection Cap
		(large)
152E	9102	Cylinder Rock Shaft Connection Cap
		(large) Screw
*128020	-	Cylinder Rock Shaft Connection Cap
		(small)

*** PT 1	-		
NO. PLA 175E 91		NAME	
175E 91		Corow	Connection Cap
128021 91	41 Cylinde	r Rock Shaft	Connecting Rod
120021 31	comp	ete Nos 1729	2E, 1723E, 128022,
	12802	5 and 128026	
128022 —			Connecting Rod
50730c 910	02 Cylinde	r Rock Shaft	Connecting Rod
			wer)
1664E 91	18 Cylinde	r Rock Shaft	Connecting Rod
	Ball S	Screw Stud (lov	wer) Nut
50731c 910	02 Cylinde	r Rock Shaft	Connecting Rod
	Ball S	Screw Stud (up	per)
1597E 91			Connecting Rod
	Ball 8	Screw Stud (up	per) Nut
*128023 —	 Cylinde 	r Rock Shaft	Connecting Rod
	Cap (lower)	
171E 91	17 Cylinde	r Rock Shaft	Connecting Rod
44.44	Cap (lower) Screw	
*54613 —			Connecting Rod
171E 91			Connecting Rod
*100004	Cap (upper) Screw.	
*128024 —	— Cylinde	r Rock Shatt	Connecting Rod
*55032 —	Culinda	Bearing (lower,	
00002 -	- Cylinde	Rooring (upper	Connecting Rod
125601 —	- Cylinde	Rock Sheft	Connecting Rod
120001	End I	Regring (upper	55032 with 54613
128025 —	- Cylinde	r Rock Shaft	Connecting Rod
			50730c, 128023,
	12802	4 and two 171	E
128026 —	 Cylinde 	r Rock Shaft	Connecting Rod
			17D, 50731c, 55034
	and 1	25601	
1722E 913			Connecting Rod
	Nut (lower)	
1723E 913	22 Cylinde	r Rock Shaft	Connecting Rod
FF004 044	Nut (upper)	
55034 910	UI Cylinde	r Rock Shaft	Connecting Rod
217р 91	Positi	on Plate	
2170 91.			Connecting Rod
128027 —			Eccentric
50589c 910		" "	" Regulating
000000 910			regulating
	201011		

	NO. 1	PLATE	NAME
	198p	9109	Cylinder Rock Shaft Eccentric Set Screw
	134p	9117	" Screw
	128199	9122	" Thread Eyelet
	128200	9122	" " Thread Guard
	662p		" " " " " "
	0020	0122	Screw
	1402p	9117	Cylinder Thread Eyelet Screw
	128030	9102	" " Guard
	1302p		" " Screw
	128031	9103	" Tube
	128031	9103	" Top Cover (back)
	54664	AND DESCRIPTION OF THE PERSON	" " " Hinge Pin
		9109	" " " " " "
	460c	9118	
	100000	0100	Set Screw
	128033	9103	Cylinder Top Cover (front) with 233p
			and 128034
		9118	Cylinder Top Cover (front) Screw
	128034	9109	" " " Spring " " " Screw
	233р		
	128035	9141	Face Plate
	128036		Face Plate complete, Nos. 621p, 55184
			and 128035
	46111	9102	Face Plate Pin
	55184	9101	" " Thread Guide
	621p	9118	" " " Screw
	286p	9118	" " Thumb Screw
	50732c	9117	Feed Adjusting Screw (eccentric)
	1735ј	9118	" " Nut
	128278	9144	" Dog, 13 teeth (16 teeth to the inch)
	Nor	E: WI	hen ordering No. 128278 state gauge
			required.
	50128c	0117	Feed Dog Screw.
	128038	9112	" Connecting Rod with 128039 and
	120000	9112	two 896E
W.	128039		Feed Connecting Rod Cap
		0117	" " Screw
	896E	9117	
•	128040		" Eccentric (adjustable) complete,
	128041	9109	
			Nos. 198b, 50589c, 128027, 128040 and
	k100171		128174
	*128174	0100	Feed Eccentric Body with two 1143c
	1143c		Det Derew
	128042	9109	Litting Eccentric with two 4020
	128122		120042 With 04900
	462c		Det Beiew
	128043	9112	" " Lever

NO. I	PLATE	NAME
54953	9141	Feed Lifting Lever Connecting Rod with
		54940 and two 896E
*54940		Feed Lifting Lever Connecting Rod Cap
896E	9117	
		Screw
50997c	9117	Feed Lifting Lever Connecting Rod Hinge
		Screw (eccentric)
1722E	9122	Feed Lifting Lever Connecting Rod Hinge
		Screw Nut
128044	9102	Feed Lifting Lever Hinge Pin
452c	9122	" " Set Screw
128045	9109	" Regulator
54958	9102	" " Friction Spring
128046	9109	" Pawl with two 453c
128047	9141	" " Lever with 448c
	9145	" " Set Screw
128048	9102	" " " Stud
42833	9102	" " " " Spring
453c	9142	" " Set Screw
128049	9102	" " " Shaft
128050	9143	" Rod
128051	9102	" Connecting Link (left)
128052	9102	" " (right)
50733c	9117	" " Hinge Screw
1735j	9118	" " " " " "
17553	3110	Nut
128053	9122	Feed Rod Hinge Bracket with 50150c.
128054	9142	" " Hinge Pin
50150c	9142	" " " " Set
301300	9142	
128055	9102	ScrewFeed Rod Hinge Pin
50150c	9142	" " Set Screw
*128334	9142	Hand Wheel.
128335	9137	" and Pulley, Nos. 128334,
120000	9197	128337 and two 50084c
50084c	9122	Hand Wheel and Pulley Set Screw
		" " Shaft
128336	9143	" " " " 128336
128340		
E4000	9112	with 54616 Hand Wheel and Pulley Shaft Bushing
54968	9112	
41100	0140	(right)
41128	9142	Hand Wheel and Pulley Shaft Bushing
000-	0110	(right) Oil Pad (braided cotton)
888c	9118	Hand Wheel and Pulley Shaft Bushing
128388	9142	(right) Set Screw
120000	9142	Hand Wheel and Pulley Shaft Flanged Bushing (left)
		Dusting (1011)

NO. PLATE	NAME
42365 9142	Hand Wheel and Pulley Shaft Flanged
	Bushing (left) Oil Pad (braided cotton)
445c 9122	Hand Wheel and Pulley Shaft Flanged
	Bushing (left) Set Screw
150p 9142	Hand Wheel and Pulley Shaft Screw
54970 9101	" " " " Washer
128283 9145	Loop Guard (needle thread)
128284 9145	" " " Holder with
	51094c, 51095c and two 1607E
51095c 9145	Loop Guard (needle thread) Holder Ad-
	justing Screw (lower)
1607E 9145	Loop Guard (needle thread) Holder Ad-
	justing Screw (lower) Lock Nut
51094c 9145	Loop Guard (needle thread) Holder Ad-
010010 0110	justing Screw (upper)
1607E 9145	Loop Guard (needle thread) Holder Ad-
1007E 3110	justing Screw (upper) Lock Nut
128285 9145	Loop Guard (needle thread) Holder
120200 9140	Bracket
128286 —	Loop Guard (needle thread) Holder
128280 —	Bracket 128285 with 233p, 1161J,
	50425p, 128283, 128284 and 128287
185p 9117	Loop Guard (needle thread) Holder
	Bracket Screw
50425D 9145	Loop Guard (needle thread) Holder
	Hinge Screw
128287 9145	Loop Guard (needle thread) Holder
	Spring
233р 9117	Loop Guard (needle thread) Holder
2000 0111	Spring Screw
1101 0115	Loop Guard (needle thread) Screw
1161л 9145	
128405 9142	Looper
128406 9142	Carrier with 1404C
1454c 9142	Clamping Screw
197р 9142	DCIGW
54708 9112	Needle Bar (hollow)
128281 —	Needle Bar complete, Nos. 54708 and
	128282
54710 9142	Needle Bar Bushing (lower)
563c 9118	" " Set Screw
54710 9142	" " (upper)
563c 9118	" " Set Screw
*54711 9145	" Connecting Link
128126	" " " 54711 with
	54712 and 128118
54712 9145	Needle Bar Connecting Link Hinge Stud

NO.	PLATE	NAME
1520л	9118	Needle Bar Connecting Link Hinge Stud
		Nut
128117	9145	Needle Bar Connecting Stud with 207E.
207E	9145	" " Clamping
		Screw
128118		Needle Bar Connecting Stud complete,
		Nos. 220p, 1332p, 54716, 128117,
		128119 and 128120
128119	9145	Needle Bar Thread Retainer
128120	9145	" " " Bracket
220p		" " " " "
2200	JII.	Screw
54716	9145	Needle Bar Thread Retainer Spring
1332p		" " " Screw
128282	9145	Screw
128407	9140	" Clamp with two 209F
128407		Guard
128408		noider
128409		128408 With 50225J
105	0115	and 128407
	9117	Needle Guard Holder Screw
50225л		Screw
209F	0.2.20	Det Derew
55084	9146	Presser Bar (lower)
128064	9146	" " Bushing
	9118	" " Set Screw
128065	9146	" " (upper)
128066	9146	" " Guide Bracket with
		440c
440c	9146	Presser Bar (upper) Guide Bracket Set
		Screw
128067	9146	Presser Bar Connecting Bracket with
		448c and 453c
448c	9145	Presser Bar Connecting Bracket Set
		Screw (long)
453c	9142	Presser Bar Connecting Bracket Set
		Screw (short)
128068	9146	Presser Bar Lifter
128069	9146	" " Connecting Link
50116F	9117	
		Hinge Screw (long)
108F	9117	Presser Bar Lifter Connecting Link
		Hinge Screw (short)
50415c	9117	Presser Bar Lifter Hinge Screw
2269	9146	" " Stop Pin (lower),
2049	9146	" " (upper)
128070	9103	" " Lifting Lever
128071	9112	" " Extension
		0 CH 51 OH

NO. PLATE	NAME
161c 9117	Presser Bar Lifting Lever Extension
1010 0111	Screw
866p 9117	Presser Bar Lifting Lever Hinge Screw.
184p 9145	" " Stop Screw.
128072 9103	" " Spring (flat)
54722 9146	" " Stud
128288 —	" Foot
128289	" Compensating Plate with
	128308
128308 9144	Presser Foot Compensating Plate Pin
14058 9144	" " Spring
128290 9144	" " " " " "
	Cap
337р 9131	Presser Foot Compensating Plate Spring
	Cap Screw
34318 9144	Presser Foot Compensating Plate Stop
	Pin
128291 9144	Presser Foot (compensating) complete,
	Nos. 337D, 34318, 128288, 128290 and
	two each 14058 and 128289
Norma W	hen ordering No. 128291 state gauge
NOTE: W	required
	required
190р 9117	Presser Foot Screw.
190 _D 9117 50132w 9118	Presser Foot Screw Pressure Regulating Thumb Screw
	Presser Foot Screw Pressure Regulating Thumb Screw " " Lock
50132w 9118	Pressure Regulating Thumb Screw " " Lock Nut
50132w 9118	Pressure Regulating Thumb Screw " " Lock Nut Pulley, 2½ in. diam
50132w 9118 1543w 9118 *128337 —— 128292 9145	Pressure Regulating Thumb Screw " " Lock Nut Pulley, 2½ in. diam Seam Guide
50132w 9118 1543w 9118 *128337 ——	Pressure Regulating Thumb Screw " " Lock Nut Pulley, 2½ in. diam Seam Guide
50132w 9118 1543w 9118 *128337 —— 128292 9145	Pressure Regulating Thumb Screw " " Lock Nut Pulley, 2½ in. diam Seam Guide " " Screw. Tension (under thread) Bracket
50132w 9118 1543w 9118 *128337 —— 128292 9145 1174j 9145	Pressure Regulating Thumb Screw " " " Lock Nut Pulley, 2½ in. diam Seam Guide " " Screw. Tension (under thread) Bracket " " " " Screw
50132w 9118 1543w 9118 *128337 —— 128292 9145 1174J 9145 128075 9147	Pressure Regulating Thumb Screw " " " Lock Nut Pulley, 2½ in. diam Seam Guide " " Screw. Tension (under thread) Bracket " " " " Screw
50132w 9118 1543w 9118 *128337 —— 128292 9145 1174J 9145 128075 9147 176D 9117	Pressure Regulating Thumb Screw " " " Lock Nut Pulley, 2½ in. diam Seam Guide " " Screw. Tension (under thread) Bracket " " " Screw " " " Screw " " Regulating
50132w 9118 1543w 9118 *128337 ———————————————————————————————————	Pressure Regulating Thumb Screw " " Lock Nut
50132w 9118 1543w 9118 *128337 ———————————————————————————————————	Pressure Regulating Thumb Screw " " Lock Nut
50132w 9118 1543w 9118 *128337 ———————————————————————————————————	Pressure Regulating Thumb Screw " " " Lock Nut Pulley, 2½ in. diam Seam Guide " " Screw Tension (under thread) Bracket " " " Screw " " " Screw " " " Bracket " " " Screw " " " Screw " " Ae gulating Thumb Nut Tension (under thread) Releaser " " " Adjust-
50132w 9118 1543w 9118 *128337 ———————————————————————————————————	Pressure Regulating Thumb Screw " " " Lock Nut Pulley, 2½ in. diam Seam Guide " " Screw Tension (under thread) Bracket " " " Screw " " " Screw " " " Bracket " " " Screw " " Adjusting Screw " " " " Adjusting Screw
50132w 9118 1543w 9118 *128337 ———————————————————————————————————	Pressure Regulating Thumb Screw " " " Lock Nut Pulley, 2½ in. diam Seam Guide " " Screw Tension (under thread) Bracket " " " Screw " " " Screw " " " Bracket " " " Screw " " Adjusting Screw Tension (under thread) Releaser Hinge
50132w 9118 1543w 9118 *128337 ———————————————————————————————————	Pressure Regulating Thumb Screw " " " Lock Nut
50132w 9118 1543w 9118 *128337 ———————————————————————————————————	Pressure Regulating Thumb Screw " " " Lock Nut
50132w 9118 1543w 9118 *128337 ———————————————————————————————————	Pressure Regulating Thumb Screw " " " Lock Nut Pulley, 27% in. diam Seam Guide " " Screw. Tension (under thread) Bracket " " " Screw " " Screw " " Begulating Thumb Nut Tension (under thread) Releaser " " Adjusting Screw Tension (under thread) Releaser Hinge Screw Tension (under thread) Releasing Disc " " Lever
50132w 9118 1543w 9118 *128337 ———————————————————————————————————	Pressure Regulating Thumb Screw " " " Lock Nut. Pulley, 2½ in. diam. Seam Guide. " " Screw. Tension (under thread) Bracket. " " Screw. " " Screw. " " Begulating Thumb Nut. Tension (under thread) Releaser. " " " Adjusting Screw. Tension (under thread) Releaser Hinge Screw. Tension (under thread) Releasing Disc. " " Lever " " Lever " " Lever
50132w 9118 1543w 9118 *128337 ———————————————————————————————————	Pressure Regulating Thumb Screw " " " Lock Nut Pulley, 27% in. diam Seam Guide " " Screw. Tension (under thread) Bracket " " " Screw " " Begulating Thumb Nut. Tension (under thread) Releaser " " " Adjusting Screw Tension (under thread) Releaser Hinge Screw Tension (under thread) Releasing Disc " " " Lever " " " " Lever " " " " " Lever
50132w 9118 1543w 9118 *128337 ———————————————————————————————————	Pressure Regulating Thumb Screw " " " Lock Nut Pulley, 27% in. diam Seam Guide " " Screw. Tension (under thread) Bracket " " " Screw " " " Screw " " Begulating Thumb Nut Tension (under thread) Releaser " " " Adjusting Screw Tension (under thread) Releaser Hinge Screw Tension (under thread) Releasing Disc " " " Lever" Spring Tension (under thread) Releasing Disc " " " " Lever" Tension (under thread) Releasing Disc
50132w 9118 1543w 9118 *128337 ———————————————————————————————————	Pressure Regulating Thumb Screw " " " Lock Nut Pulley, 27% in. diam Seam Guide " " Screw. Tension (under thread) Bracket " " " Screw " " Begulating Thumb Nut. Tension (under thread) Releaser " " " Adjusting Screw Tension (under thread) Releaser Hinge Screw Tension (under thread) Releasing Disc " " " Lever " " " " Lever " " " " " Lever

NO. 1	PLATE			NAME		
50326c	9131		(unde			w Stud
59539		"	"	"	"	"
		50326	c with	51570c		
59534	9131	Tension	(under	thread)	Spring.	
59537	9131	"	"	"	"	Bushing
		(large				
59538	9131					Bushing
00000	0101					
17547	9131					Guide
128079	9103					with two
120013	3100					
2760	9118					Screw
128080	9147	i chston	(upper	"	"	Thread
120000	9147	Evolo	(doub			
220-	0110	Tonsion	(uoub)	throad)	Dragleot	Thread
990D	9118	Tension	(upper	tiffead)	Dracket	
100001	0191	Eyele	Screw	l)	Dunalani	Thread
128081	9131	Tension	(upper	thread)	bracket	Inread
0100	0101	Eyele	Screw	wasner	D:	
2102	9131	Tension	(upper	thread)	Disc	
51570c	9131				Regu	lating
		Thum	b Nut.			
32572	9131	Tension	(upper	thread)	Releasir	
128078	9131	"	"	**		Pin
54989	9147	"	"	"		Shaft
128082	9147				"	"
		Crank	with 4	52c		
54873	9147	Tension	(upper	thread)	Releasi	ng Shaft
		Crank	Link.			
110c	9117	Tension				
					rew	
452c	9122	Tension	(upper	thread)	Releasi	ng Shaft
128165	9121	Tension	(upper	thread)	Releasin	ng Shaft
		Spring	ç			
316c	9118	Tension	(upper	thread)	Releasin	ng Shaft
1547л	9118	Tension				
		Stop S	Screw N	ut		
50326c	9131	Tension	(upper	thread)	Screv	v Stud
59539		"	"	"	"	
		503260	with 5	1570c		
59536	9131	Tension	(upper	thread)	Spring	
59537	9131	"	"	"	"	Bushing
		(large)				Bushing
59538	9131	Tension	(upper	thread)	Spring	Bushing
17547	9131	Tension				
			·			

NO. PLATE	NAME
	ag Arm with 51818 " Connecting Rod
· 1521E 9118	
1131c 9117 Tension Releasir	ng Arm Hinge Screw
	" Roller and Screw
	Eyelet
620c 9118 " "	" Set Screw
	Nipper Cam with 61121
and two 465c.	
128087 — Thread (under)	Nipper Cam Oil Pad
	Nipper Cam Oil Pad
Holder	
128089 9147 Thread (under)	Nipper Cam Oil Pad
Holder 128088	with 128087
	Nipper Cam Set Screw.
128090 9147 " "	" Spring (lower)
128293 9147 " "	" (upper)
334p 9118 " "	" (upper)
128238 9148 " "	Protector
228p 9147 " "	" Screw
128294 9148 " "	Pull-off
226p 9117 " "	" Adjusting Screw
61121 9146 " "	" Position Pin
128295 9148 " "	" Stripper
203p 9117 " "	" Screw.
128296 9148 " "	Take-up with two 465c
Note: When ordering No. 1	128296, state gauge
required.	
128243 9143 Thread (under)	Take-up Frame
	Take-up Frame complete,
	128243 and 128299
*128299 9143 Thread (under)	Take-up Frame Cover
with 50150c	
128105 9148 Thread (under)	Take-up Frame Cover
Hinge Pin	
	Take-up Frame Cover
	Screw
1149p 9145 Thread (under)	Take-up Frame Screw
128246 9148 " "	" Knife
	" " Holder
	Take-up Knife Holder
~~~	

18406-2

NO. PLATE	NAME
465c 9146	Thread (under) Take-up Knife Set Screw
465c 9146	" " Set Screw
128338 9148	" " Stripper
128098 9148	" " " Bracket
1364c 9117	
	Screw
330р 9118	Thread (under) Take-up Stripper Screw
128081 9131	" " " " "
120001 9131	
100040 0140	Washer Thread (under) Take-up Thread Guard
128249 9148	
	with 220p
128297 9149	Thread (under) Take-up Thread Guard
	Bracket
1364c 9117	Thread (under) Take-up Thread Guard
	Bracket Screw
1137E 9118	Thread (under) Take-up Thread Guard
	Hinge Screw
128101 9148	Thread (under) Take-up Thread Guard
110101 0110	Spring
335p 9118	Thread (under) Take-up Thread Guard
9090 9110	Spring Screw
220р 9117	Thread (under) Take-up Thread Guard
220D 9117	
100100 0110	Stop Screw
128106 9149	Thread (upper) Controller
125564 9149	" " Lever with
	50138F
54879 9143	Thread (upper) Controller Lever Con-
	nection
999F 9117	Thread (upper) Controller Lever Con-
999г 9117	Thread (upper) Controller Lever Con- nection Hinge Screw (lower)
999F 9117 999F 9117	nection Hinge Screw (lower)
	nection Hinge Screw (lower) Thread (upper) Controller Lever Con-
999г 9117	nection Hinge Screw (lower)  Thread (upper) Controller Lever Connection Hinge Screw (upper)
	nection Hinge Screw (lower)  Thread (upper) Controller Lever Connection Hinge Screw (upper)  Thread (upper) Controller Lever Con-
999F 9117 1700E 9118	nection Hinge Screw (lower)  Thread (upper) Controller Lever Connection Hinge Screw (upper)  Thread (upper) Controller Lever Connection Hinge Screw (upper) Nut
999г 9117	nection Hinge Screw (lower)  Thread (upper) Controller Lever Connection Hinge Screw (upper)  Thread (upper) Controller Lever Connection Hinge Screw (upper) Nut  Thread (upper) Controller Lever Hinge
999F 9117 1700E 9118	nection Hinge Screw (lower)
999F 9117 1700E 9118	nection Hinge Screw (lower)  Thread (upper) Controller Lever Connection Hinge Screw (upper)  Thread (upper) Controller Lever Connection Hinge Screw (upper) Nut  Thread (upper) Controller Lever Hinge
999F 9117 1700E 9118 125566 9149	nection Hinge Screw (lower)
999F 9117 1700E 9118 125566 9149 465c 9146	nection Hinge Screw (lower)  Thread (upper) Controller Lever Connection Hinge Screw (upper)  Thread (upper) Controller Lever Connection Hinge Screw (upper) Nut  Thread (upper) Controller Lever Hinge Stud  Thread (upper) Controller Lever Hinge Stud Set Screw
999F 9117 1700E 9118 125566 9149	nection Hinge Screw (lower)
999F 9117 1700E 9118 125566 9149 465c 9146 125567 9149	nection Hinge Screw (lower)  Thread (upper) Controller Lever Connection Hinge Screw (upper)  Thread (upper) Controller Lever Connection Hinge Screw (upper) Nut  Thread (upper) Controller Lever Hinge Stud  Thread (upper) Controller Lever Hinge Stud Set Screw  Thread (upper) Controller Lever Post with 465c
999F 9117 1700E 9118 125566 9149 465c 9146	nection Hinge Screw (lower)
999F 9117 1700E 9118 125566 9149 465c 9146 125567 9149	nection Hinge Screw (lower)  Thread (upper) Controller Lever Connection Hinge Screw (upper)  Thread (upper) Controller Lever Connection Hinge Screw (upper) Nut  Thread (upper) Controller Lever Hinge Stud  Thread (upper) Controller Lever Hinge Stud Set Screw  Thread (upper) Controller Lever Post with 465c.  Thread (upper) Controller Lever Post Set Screw.
999F 9117 1700E 9118 125566 9149 465c 9146 125567 9149	nection Hinge Screw (lower)
999F 9117 1700E 9118 125566 9149 465c 9146 125567 9149 443c 9118	nection Hinge Screw (lower)  Thread (upper) Controller Lever Connection Hinge Screw (upper)  Thread (upper) Controller Lever Connection Hinge Screw (upper) Nut  Thread (upper) Controller Lever Hinge Stud  Thread (upper) Controller Lever Hinge Stud Set Screw  Thread (upper) Controller Lever Post with 465c  Thread (upper) Controller Lever Post Set Screw  Thread (upper) Controller Set Screw  Thread (upper) Controller Set Screw  Thread (upper) Controller Set Screw
999F 9117 1700E 9118 125566 9149 465c 9146 125567 9149 443c 9118 50138F 9149	nection Hinge Screw (lower)
999F 9117 1700E 9118 125566 9149 465c 9146 125567 9149 443c 9118 50138F 9149 128107 9149	nection Hinge Screw (lower)  Thread (upper) Controller Lever Connection Hinge Screw (upper)  Thread (upper) Controller Lever Connection Hinge Screw (upper) Nut  Thread (upper) Controller Lever Hinge Stud  Thread (upper) Controller Lever Hinge Stud Set Screw  Thread (upper) Controller Lever Post with 465c  Thread (upper) Controller Lever Post Set Screw  Thread (upper) Controller Set Screw  Thread (upper) Controller Set Screw  Thread (upper) Controller Set Screw

NO. PLATE	NAME
175F 9102	Thread (upper) Controller Thread Guide
	Post Set Screw
226р 9117	Thread (upper) Controller Thread Guide
	Screw
128109 9149	Thread (upper) Check Spring (left)
2127 9149	" " " " " "
	Adjusting Plate
226р 9117	Thread (upper) Check Spring (left) Ad-
	justing Plate Screw
128110 9149	Thread (upper) Check Spring (right)
128111 9149	
	Adjusting Plate
226р 9117	Thread (upper) Check Spring (right)
	Adjusting Plate Screw
128112 9101	Thread (upper) Check Spring Regulating
	Stud
447c 9118	Thread (upper) Check Spring Regulating
	Stud Set Screw
125568 9101	Thread (upper) Take-up
217р 9117	
128300 9149	" " Stripper (left) . " " (right)
128301 9149	
Note:	When ordering No. 128301 state
	gauge required.
128114 9101	Thread (upper) Take-up Stripper Bracket
1492р 9117	u u u u u
	Screw
226р 9117	Thread (upper) Take-up Stripper Screw
128302 9144	Throat Plate with 128303, 128304 and
	two 229p, for ½ in. gauge, for 128278
128359 9144	Throat Plate with 128303, 128304 and
	two 229p, $\frac{3}{16}$ in. gauge, for 128278
128360 9144	Throat Plate with 128303, 128304 and
100000 01::	two 229p, for 1/4 in. gauge, for 128278
128303 9144	Throat Plate Guide (left)
128304 9144	(right)
229p 9117	" " Screw
1319г 9118	" Screw

#### IRON BASE

NO.	PLATE	NAME
128116	9119	Machine Base with 304c, 307c, 448c,
		1513 _J , 27795, two each 935 _D , 42088,
		66707 and three wood screws 1½ in.
		No. 12

NO.	PLATE			NAME			
42088	9121	Machine	Cushic	on (felt)			
9351	9121	"	"	Screv	v		
66707	9121	"	"	"	Was	her	
3040	9121	"	Screw	Centre	(left).		
1513л	9121	"	"	"			
3070	9140	"	"	"	(right	)	
4480	9142	"	"	"	"	Set	Screw
27795	9140	"	"	**		11	"
		Washe	r				

#### **ACCESSORIES**

PLATE			1	NAME		
5563	Machi	ne Th	numb	Screw	, for 3	in. table
5563	"		"	"	" 2	in. table
9140	"		"	"	Spring	g
9121	"		"	"	"	Washer
6375	Oiler (	coppe	er pla	ited) w	rith 120	0345
6375	" 5	Spout	, 5 in	. long.		
6375	Screw	Drive	er (la	rge)		
6375	"	"	(sr	nall)		
6375						
6375	Wrene	h for	1521	and 1	547	
6375	66	"	1664	, 1722	and 17	723
9140	"	"	1513			
	5563 5563 9140 9121 6375 6375 6375 6375 6375 6375	5563 Machi 5563 " 9140 " 9121 " 6375 Oiler ( 6375 " Serew 6375 " 6375 Tweez 6375 Wrenc 6375 "	5563 Machine Th 5563 " 9140 " 9121 " 6375 Oiler (coppe 6375 " Spout 6375 Serew Drive 6375 " " 6375 Tweezers (c 6375 Wrench for 6375 " "	5563 Machine Thumb 5563 " " " 9140 " " " 9121 " " " 6375 Oiler (copper pla 6375 " Spout, 5 in 6375 Screw Driver (la 6375 " " (sr 6375 Tweezers (curve 6375 Wrench for 1521 6375 " " 1664	5563 Machine Thumb Screw 5563 " " " 9140 " " " 9121 " " " 6375 Oiler (copper plated) w 6375 " Spout, 5 in. long. 6375 " " (small) 6375 " " (small) 6375 Wrench for 1521 and 1 6375 " " 1664, 1722	5563 Machine Thumb Screw, for 3 5563 " " " " 2 9140 " " Spring 9121 " " " " 6375 Oiler (copper plated) with 120 6375 " Spout, 5 in. long 6375 Screw Driver (large) 6375 " (small) 6375 Tweezers (curved) 6375 Wrench for 1521 and 1547 6375 " " 1664, 1722 and 1747

#### **BELT GUARD**

NO.	PLATE			NAM	1E		
128171	9119	Belt	Guard	(lower).			
128172	9119	"	"	(upper)			
63505	9121	"	"	"			
743382	9121	"		"	Lock	Sprin	g
2273	9121	"	"	66	"		Position
		Pi	n				
3311	9118	Belt	Guard	(upper)	Lock	Sprin	g Screw.
128173		Belt	Guard	comple	te, No	s. 33	1р, 2273,
		63	505, 1	28171,	128172	, 743	3382 and
		th	ree woo	d screws	s. 1 in.	No.	10

#### **FOOT LIFTER PARTS**

NO.	PLATE	NAME
6439		Chain, 36 in. to 45 in., with 56864 and
		56865

Note: When ordering No. 6439, give length required.

NO.	PLATE	NAME
4879	9121	Chain Connecting Link
56864	9121	" Hook (large)
56865	9121	" " (small)
126249	9137	Treadle
4882	9121	" Shaft
126250	9140	" Spring
126251	9137	" Stand
126252	9137	Treadle complete, Nos. 4882, 126249 to
		126251 and two wood screws 1 in. No.
		16

#### THREAD UNWINDER

#### FOR THREE SPOOLS

NO.	PLATE	NAME
225389	7165	Spool Rest (for one spool) with 201018c
225395	7165	" (for two spools) with 201018c
225388	7165	" " Rod
2003830	9140	" " Set Screw
2010180	9140	" Set Screw
202490	7165	" Stand with 200383c
225391	7165	Thread Guide
201696л	9140	" Lock Nut
225392	7165	" Rod with 208E and 225393
2081	9117	" " Screw
225393	9140	" " Washer
225397	7165	Thread Unwinder complete, Nos. 2016961,
		202490, 225388, 225389, 225392, 225395,
		three 225391 and wood screws $\frac{7}{8}$ in.
		No. 12
27739	7234	Thread Cone (wood) for large cones
225390	7234	" " Holder, for inverted cones

Note: Nos. 27739 and 225390 are used with, but not included in, 225397

Genuine Singer Needles and their Containers are marked with the Company's Trade Mark "SIMANCO."

Needles in Containers marked "For Singer Machines" are not Singer made needles.

#### PARTS REQUIRED TO CHANGE GAUGE OF MACHINE

Note: When ordering parts, the gauge required MUST be stated on order

#### FOR 1/8 INCH GAUGE

NO.	PLATE	NAME
128278	9144	Feed Dog, 13 teeth (16 teeth to the inch)
128282	9145	Needle Clamp with two 209F
128291	9144	Presser Foot (compensating) complete,
		Nos. 337D, 34318, 128288, 128290 and
		two each 14058 and 128289
128296	9148	Thread (under) Take-up with two 465c
128301	9149	" (upper) Take-up Stripper (right).
128302	9144	Throat Plate with 128303,128304 and two
		229p, for 128278
		FOR 3 INCH GAUGE
		16
128278	9144	Feed Dog, 13 teeth (16 teeth to the inch)
128282	9145	Needle Clamp with two 209F
128291	9144	Presser Foot (compensating) complete,
		Nos. 337p, 34318, 128288, 128290 and
		two each 14058 and 128289
128296	9148	Thread (under) Take-up with two 465c
128301	9149	" (upper) Take-up Stripper (right).
128359	9144	Throat Plate with 128303, 128304 and two
		229p, for 128278
		FOR 1/4 INCH GAUGE
128278	9144	Feed Dog, 13 teeth (16 teeth to the inch)
128282	9145	Needle Clamp with two 209F
128291	9144	Presser Foot (compensating) complete,
		Nos. 337p, 34318, 128288, 128290 and
		two each 14058 and 128289
128296	9148	Thread (under) Take-up with two 465c
128301	9149	" (upper) Take-up Stripper (right).
128360	9144	Throat Plate with 128303, 128304 and two
		229p, for 128278

# FOR MACHINE No. 148-5

# NUMERICAL LIST OF PARTS

NO. PLATE	NAME
108F 9117	Presser Bar Lifter Connecting Link
	Hinge Screw (short)
110c 9117	Tension (upper thread) Releasing Shaft
	Crank Link Hinge Screw
134р 9117	Cylinder Screw
150 _D 9142	Hand Wheel and Pulley Shaft Screw
152E 9102	Cylinder Rock Shaft Connection Cap
101 011	(large) Screw for 128018
161c 9117	Presser Bar Lifting Lever Extension
171E 9117	Screw
171E 9117	Screw for 128267
171E 9117	Cylinder Rock Shaft Connecting Rod
11111 3111	Cap (lower) Screw for 128025
171E 9117	Cylinder Rock Shaft Connecting Rod
	Cap (upper) Screw for 125601
175E 9102	Cylinder Rock Shaft Connection Cap
	(small) Screw for 128018
175F 9102	Thread (upper) Controller Thread Guide
	Post Set Screw
176b 9117	Tension (under thread) Bracket Screw
184 _D 9145	Presser Bar Lifting Lever Stop Screw
185 _D 9117	Loop Guard (needle thread) Holder
	Bracket Screw
185p 9117	Needle Guard Holder Screw
185 _D 9117	Thread (under) Take-up Knife Holder
190р 9117	Screw
190b 9117 197b 9142	Looper Screw.
198D 9142	Cylinder Rock Shaft Eccentric Set Screw
1300 3103	for 128041
203р 9117	Thread (under) Pull-off Stripper Screw
207E 9145	Needle Bar Connecting Stud Clamping
	Screw for 128117
208E 9117	Thread Unwinder Thread Guide Rod
	Screw for 225392
209F 9145	Needle Set Screw for 128282
217р 9117	Crank Connecting Rod Position Plate
	Screw for 128264
217р 9117	Cylinder Rock Shaft Connecting Rod
0.15	Position Plate Screw for 128026
217 _D 9117	Thread (upper) Take-up Screw

NO. PLATE	NAME
220p 9117	Cylinder Rock Shaft Bushing (front) Set
	Screw
220p 9117	Needle Bar Thread Retainer Bracket
220D 3111	Screw for 128118
000 0117	Screw for 128118
220р 9117	Thread (under) Take-up Thread Guard
	Stop Screw for 128249
226р 9117	Thread (under) Pull-off Adjusting Screw
226р 9117	" (upper) Controller Thread Guide
	Screw
226p 9117	Thread (upper) Check Spring (left) Ad-
	justing Plate Screw
226р 9117	Thread (upper) Check Spring (right)
2200 0111	Adjusting Plate Screw
226р 9117	Thread (upper) Take-up Stripper Screw
228p 9147	" (under) Protector Screw
	(under) Protector Screw
229р 9117	Throat Plate Guide Screw for 128302,
	128359 and 128360
233р 9117	Cylinder Top Cover (front) Spring Screw
	for 128033
233р 9117	Loop Guard (needle thread) Holder
	Spring Screw for 128286
233р 9117	Tension (under thread) Releaser Adjust-
	ing Screw
286p 9118	Arm Side Cover Thumb Screw
286p 9118	Face Plate Thumb Screw
304c 9121	Machine Screw Centre (left) for 128116.
307c 9140	
	(light) 101 125110
316c 9118	Tension (upper thread) Releasing Shaft
	Stop Screw
330р 9118	Tension (upper thread) Bracket Thread
	Eyelet Screw
330р 9118	Thread (under) Take-up Stripper Screw
331р 9118	Belt Guard (upper) Lock Spring Screw
	for 128173
334р 9118	Thread (under) Nipper Spring Screw
335p 9118	" Take-up Thread Guard
9990 9110	
	Spring Screw
337р 9131	Presser Foot Compensating Plate Spring
	Cap Screw for 128291
376р 9118	Tension (upper thread) Bracket Screw
391р 9118	Cylinder Top Cover (front) Screw for .
	128276
40%p 0110	
405p 9118	Cylinder End Cover Lock Spring Screw
	for 128342
437c 9118	Arm Rock Shaft Bushing (back) Set
	Screw

NO. PLATE	NAME
440c 9146	Presser Bar (upper) Guide Bracket Set
	Screw for 128066
443c 9118	Thread (upper) Controller Lever Post
	Set Screw
445c 9122	Hand Wheel and Pulley Shaft Flanged
	Bushing (left) Set Screw
447c 9118	Thread (upper) Check Spring Regulating
	Stud Set Screw for 128079
448c 9145	Feed Regulator Pawl Lever Set Screw for
1100 0110	128047
448c 9145	Presser Bar Connecting Bracket Set
1100 5110	Screw (long) for 128067
448c 9142	Machine Screw Centre (right) Set Screw
1100 3112	for 128116
452c 9122	Feed Lifting Lever Hinge Pin Set Screw
4020 9122	for 128276
452c 9122	Tension (upper thread) Releasing Shaft
452C 9122	Crank Set Screw for 128082
150 0110	Feed Regulator Pawl Set Screw for 128046
453c 9142	
453c 9142	Presser Bar Connecting Bracket Set
150 0101	Screw (short) for 128067
456c 9101	Arm Rock Shaft Collar Set Screw for
100 0110	54921
460c 9118	Cylinder Top Cover (back) Hinge Pin
100 0110	Set Screw for 128276
462c 9118	Feed Lifting Eccentric Set Screw for
107 0110	128042
465c 9146	Thread (under) Nipper Cam Set Screw
	for 128086
465c 9146	Thread (under) Take-up Knife Set Screw
	for 128247
465c 9146	Thread (under) Take-up Set Screw for
	128296
465c 9146	Thread (upper) Controller Lever Hinge
	Stud Set Screw for 125567
563c 9118	Needle Bar Bushing (lower) Set Screw
563c 9118	" " (upper) Set Screw
563c 9118	Presser Bar (lower) Bushing Set Screw.
620c 9118	Thread (under) Eyelet Set Screw
621p 9118	Face Plate Thread Guide Screw for
0210 3110	128036
660n 0100	
662р 9122	Cylinder Thread Eyelet Thread Guard
	Screw
866p 9117	Presser Bar Lifting Lever Hinge Screw.
888c 9118	Arm Rock Shaft Bushing (front) Set
	Serew

NO. PLATE	NAME
888c 9118	Hand Wheel and Pulley Shaft Bushing
	(right) Set Screw
896E 9117	Crank Connecting Rod Cap (lower)
000 0115	Screw for 54616
896E 9117	Feed Connecting Rod Cap Screw for
000 0115	128038 Feed Lifting Lever Connecting Rod Cap
896E 9117	
011 0101	Screw for 54953
911E 9101	
007 0101	54915 Machine Cushion Screw for 128116
935 _D 9121 999 _F 9117	Thread (upper) Controller Lever Con-
999F 9117	nection Hinge Screw (lower)
999F 9117	Thread (upper) Controller Lever Con-
9991 9117	nection Hinge Screw (upper)
1125c 9118	Cylinder Rock Shaft Bushing (back) Set
11250 9116	Screw
1131c 9117	Tension Releasing Arm Hinge Screw
1137E 9118	Thread (under) Take-up Thread Guard
110/12 0110	Hinge Screw
1143c 9109	Feed Eccentric Body Set Screw for 128174
1144p 9117	Tension (under thread) Releasing Lever
	Spring Screw
1149р 9145	Thread (under) Take-up Frame Screw
1161л 9145	Loop Guard (needle thread) Screw for
	128286
1174ј 9145	Seam Guide Screw
1231л 9118	Cylinder End Cover Slide (front) Screw
	for 128342
1253c 9102	Cylinder Rock Shaft Crank Set Screw
	for 128017
1302р 9118	Cylinder Thread Guard Screw
1319F 9118	Throat Plate Screw
1332р 9145	Needle Bar Thread Retainer Spring Screw
1004 0117	for 128118 Thread (under) Take-up Stripper Bracket
1364c 9117	Screw
1364c 9117	Thread (under) Take-up Thread Guard
15040 9117	Bracket Screw
1402p 9117	Cylinder Thread Eyelet Screw
1407л 5563	Machine Thumb Screw for 3 in. table
22010 0000	(Accessories)
1408л 5563	Machine Thumb Screw for 2 in. table
	(Accessories)
1443р 9101	Arm Back Cover Spring Screw for 54914
1454c 9142	Looper Carrier Clamping Screw for
	128406

NO. PLATE	NAME
1492р 9117	Thread (upper) Take-up Stripper Bracket
	Screw
1513л 9121	Machine Screw Centre (left) Nut for
	128116
1520л 9118	Needle Bar Connecting Link Hinge Stud
	Nut
1521E 9118	Tension Releasing Arm Connecting Rod
102111 0110	Nut
1538p 9101	Arm Back Cover Latch Screw Stud
10000 5101	Thumb Nut for 54914
1543w 9118	Pressure Regulating Thumb Screw Lock
1949W 9110	Nut
1547л 9118	Tension (upper thread) Releasing Shaft
1947 9110	
1505-0110	Stop Screw Nut
1597E 9118	
1 202 0110	Nut.
1597E 9118	Cylinder Rock Shaft Connecting Rod
	Ball Screw Stud (upper) Nut
1607E 9145	Loop Guard (needle thread) Holder Ad-
	justing Screw (lower) Lock Nut for
	128284
1607E 9145	Loop Guard (needle thread) Holder Ad-
	justing Screw (upper) Lock Nut for
	128284
1664E 9118	Cylinder Rock Shaft Connecting Rod
	Ball Screw Stud (lower) Nut
1700E 9118	Thread (upper) Controller Lever Con-
	nection Hinge Screw (upper) Nut
1722E 9122	Crank Connecting Rod Nut (lower) for
	128264
1722E 9122	Cylinder Rock Connecting Rod Nut
	(lower) for 128021
1722E 9122	Feed Lifting Lever Connecting Rod
	Hinge Screw Nut
1723E 9122	Crank Connecting Rod Nut (upper) for
	128264
1723E 9122	Cylinder Rock Shaft Connecting Rod
11201 0121	Nut (upper) for 128021
1735ј 9118	Feed Adjusting Screw Nut
1735j 9118	" Rod Connecting Link Hinge Screw
11003 9110	Nut
2049 9146	Presser Bar Lifter Stop Pin (upper)
2102 9131	Tension (under thread) Disc
2102 9131	" (upper thread) Disc
2102 9131	Thread (upper) Check Spring (left) Ad-
2121 9149	justing Plate
2269 9146	Presser Bar Lifter Stop Pin (lower)
2209 9140	Tresser Dar Litter Stop I'll (lower)

NO.	PLATE	NAME
2273	9121	Belt Guard (upper) Lock Spring Position
		Pin for 128173
4822	6375	Wrench for 1521 and 1547 (Accessories)
4879	9121	Chain Connecting Link
4882	9121	Treadle Shaft for 126252
6439		Chain, 36 in. to 45 in., with 56864 and
		56865
8908	6375	Wrench for 1664, 1722 and 1723 (Acces-
		sories)
8909	9140	Wrench for 1513 (Accessories)
9842	9121	Machine Thumb Screw Spring Washer
		(Accessories)
14058	9144	Presser Foot Compensating Plate Spring
		for 128291
14063	9140	Machine Thumb Screw Spring (Acces-
		sories)
17547	9131	Tension (under thread) Thread Guide
17547	9131	" (upper thread) Thread Guide
26026	6375	Screw Driver (large) Accessories
26485	6375	" (small) Accessories
27739	7234	Thread Unwinder Thread Cone Holder
	-	(wood) for large cones, for 225397
27795	9140	Machine Screw Centre (right) Set Screw
00550	0101	Washer for 128116
32572	9131	Tension (under thread) Releasing Disc.
32572	9131	(upper thread) Releasing Disc.
34318	9144	Presser Foot Compensating Plate Stop Pin for 128291
41128	9142	Hand Wheel and Pulley Shaft Bushing
41120	9142	(right) Oil Pad (braided cotton)
42088	9121	Machine Cushion (felt) for 128116
42365	9142	Hand Wheel and Pulley Shaft Flanged
12000	3142	Bushing (left) Oil Pad (braided cotton)
42833	9102	Feed Regulator Pawl Lever Stud Spring
46111	9102	Face Plate Pin
50076p	10 27 CONTROL 10 10 10 10 10 10 10 10 10 10 10 10 10	Tension (under thread) Releaser Hinge
000101	022.	Screw
50083c	9142	Arm Rock Shaft Crank (back) Set Screw
		for 128006 and 128262
50084c	9122	Hand Wheel and Pulley Set Screw for
		128335
50116F	9117	Presser Bar Lifter Connecting Link Hinge
		Screw (long)
50128c		Feed Dog Screw
50132w		Pressure Regulating Thumb Screw
50135c	9142	Arm Rock Shaft Crank (front) Set Screw
		for 128007

NO. PLATE	NAME
50138F 9149	Thread (upper) Controller Set Screw for
	125564
50150c 9142	Feed Rod Hinge Bracket Hinge Pin Set
001000 0112	Screw for 128276
50150c 9142	Feed Rod Hinge Pin Set Screw for 128053
	Thread (under) Take-up Frame Cover
50150c 9142	
	Hinge Pin Set Screw for 128299
50223p 9117	Arm Back Cover Latch Hinge Screw for
	54914
50224c 9118	Arm Rock Shaft Bushing (intermediate)
	Set Screw
50225ј —	Needle Guard Screw for 128409
50326c 9131	Tension (under thread) Screw Stud for
000200 0101	59539
F0000 - 0101	Tension (upper thread) Screw Stud for
50326c 9131	
	59539
50415c 9117	Presser Bar Lifter Hinge Screw
50425D 9145	Loop Guard (needle thread) Holder
	Hinge Screw for 128286
50589c 9109	Cylinder Rock Shaft Eccentric Regu-
	lating Screw for 128041
50730c 9102	Cylinder Rock Shaft Connecting Rod
	Ball Screw Stud (lower) for 128025
50731c 9102	Cylinder Rock Shaft Connecting Rod
507510 5102	Ball Screw Stud (upper) for 128026
F0720- 0117	Feed Adjusting Screw (eccentric)
50732c 9117	" Rod Connecting Link Hinge Screw
50733c 9117	" Lifting Lever Connecting R. o.d.
50997c 9117	Thing hever conneceing it is
	Hinge Screw (eccentric)
50999F 9117	Cylinder End Cover Slide (back) Stop
	Screw
51043c 9122	Crank Connecting Rod Ball Screw Stud
	for 128267
51094c 9145	Loop (needle thread) Guard Holder Ad-
	justing Screw (upper) for 128284
51095c 9145	Loop (needle thread) Guard Holder Ad-
010000 0110	justing Screw (lower) for 128284
51570c 9131	Tension (under thread) Regulating
919100 9191	Thumb Nut for 59539
F1570- 0191	Tension (upper thread) Regulating
51570c 9131	Tension (upper thread) Regulating
*****	Thumb Nut for 59539
51818 9147	Tension Releasing Arm Roller and Screw
	Stud for 128083
*54612	Crank Connecting Rod Cap (lower) for
	54616
*54613	Cylinder Rod Shaft Connecting Rod
	Cap (upper) for 125601

NO. PLAT	
*54614	Cranic Connecting 1000 Bild Dettring
*****	(lower) for 54616
*54616	- Crank Connecting Rod Head (lower) for
	128264 and 128340 Nos. 54612, 54614
	and two 896E
54620 910	
54627 910	
	Pin for 128344
54664 910	9 Cylinder Top Cover (back) Hinge Pin
	for 128276
54708 911	
54710 914	
54710 914	
*54711 914	
54712 914	
	for 128126
54716 914	
	128118
54722 914	
54873 914	
	Crank Link
54879 914	
	nection
54897 910	
54913 911	
54914	
	50223p, 54913, 54915, 54916 and two
	1443p
54915 910	
	54914
54916 910	
54919 910	
54921 910	
*54925	
01010	128264
*54940	
01010	for 54953
54953 914	
	54940 and two 890E, for 128122
54958 9103	
54968 9113	
	(right)
54970 910:	Hand Wheel and Pulley Shaft Washer
54989 914	7 Tension (upper thread) Releasing Shaft
*55032	- Cylinder Rock Shaft Connecting Rod
	End Bearing (upper) for 125601

NO.	PLATE	NAME
55034	9101	Crank Connecting Rod Position Plate for
		128264
55034	9101	Cylinder Rock Shaft Connecting Rod
		Position Plate for 128026
55084	9146	Presser Bar (lower)
55184	9101	Face Plate Thread Guide for 128036
56016	9141	Arm Side Cover
56864	9121	Chain Hook (large) for 6439
56865	9121	" (small) for 6439
59534	9131	Tension (under thread) Spring
59536	9131	" (upper thread) Spring
59537	9131	" (under thread) Spring Bushing
	,,,,,,,,,,,,,,,,,,,,,,,,,,,,,,,,,,,,,,,	(large)
59537	9131	Tension (upper thread) Spring Bushing
00001	0101	(large)
59538	9131	Tension (under thread) Spring Bushing
00000	0101	(small)
59538	9131	Tension (upper thread) Spring Bushing
00000	3131	(small)
59539		Tension (under thread) Screw Stud
09009		50326c with 51570c
59539		Tension (upper thread) Screw Stud
99999		50326c with 51570c
61121	9146	Thread (under) Pull-off Position Pin for
01121	9140	128086
63505	9121	Belt Guard (upper) Hinge Pin for 128173
63824	9121	Tension (under thread) Releasing Lever
05624	9191	Spring
00707	9121	Machine Cushion Screw Washer for
66707	9121	128116
07105	0100	Crank Connecting Rod Ball Screw Stud
67425	9122	Nut Lock Washer
120341	6375	Tweezers (curved) Accessories
120344	6375	Oiler (copper plated) with 120345 (Acces-
		sories)
120345	6375	Oiler Spout, 5 in. long, for 120344
125564	9149	Thread (upper) Controller Lever with
		50138F
125566	9149	Thread (upper) Controller Lever Hinge
120000	0220	Stud
125567	9149	Thread (upper) Controller Lever Post
120007	9149	with 465c
125568	9101	Thread (upper) Take-up
125601		Cylinder Rock Shaft Connecting Rod
		End Bearing (upper) 55032 with 54613
		and two 171E, for 128026

NO.	PLATE	NAME
	Nos	. 126249 to 126251 for 126252
126249	9137	Treadle
126250	9140	" Spring
126251	9137	" Stand
126251	9137	Treadle complete, Nos. 4882, 126249 to
120202	9197	126251 and two wood screws 1 in. No.
		16
*128001		Arm.
128001	9119	" Rock Shaft
128002	9101	" " Bushing (back)
128003	9101	Dusning (back)
128004	9101	(Iront)
128000	9122	Crank (back) with two
100007	0100	50083c, for 128021
128007	9109	Arm Rock Shaft Crank (front) with two
100010	0101	50135c
128013	9101	Cylinder End Cover Lock Spring for
100015	0100	128342
128015	9102	Cylinder Rock Shaft Bushing (back)
128016	9102	(110111)
128017	9102	Crank with two
100010	0100	1253c
128018	9102	Cylinder Rock Shaft Connection with
		128019, 128020 and two each 152E
+100010		and 175E, for 128332
*128019	-	Cylinder Rock Shaft Connection Cap
******		(large) for 128018
*128020		Cylinder Rock Shaft Connection Cap
100001	04.44	(small) for 128018
128021	9141	Cylinder Rock Shaft Connecting Rod
		complete, Nos. 1722E, 1723E, 128022,
		128025 and 128026
128022		Cylinder Rock Shaft Connecting Rod
		(rod only) for 128021
*128023		Cylinder Rock Shaft Connecting Rod
*******		Cap (lower) for 128025
*128024		Cylinder Rock Shaft Connecting Rod
		End Bearing (lower) for 128025
128025		Cylinder Rock Shaft Connecting Rod
		Head (lower) Nos. 50730c, 128023,
******		128024 and two 171E, for 128021
128026		Cylinder Rock Shaft Connecting Rod
		Head (upper) Nos. 217p, 50731c, 55034
10000-		and 125601, for 128021
128027		Cylinder Rock Shaft Eccentric for 128041
128030	9102	" Thread Guard
128031	9103	" Tube

NO.	PLATE	NAME
128032	9103	Cylinder Top Cover (back) for 128276
128033	9103	" " (front) with 233p
		and 128034, for 128276
128034	9109	Cylinder Top Cover (front) Spring for
		128033
128035	9141	Face Plate for 128036
128036		Face Plate complete, Nos. 621p, 55184
		and 128035
128038	9112	Feed Connecting Rod with 128039 and
		two 896E, for 128332
*128039		Feed Connecting Rod Cap for 128038
*128040		" Eccentric for 128041
128041	9109	Feed Eccentric (adjustable) complete for
120011	3103	128332, Nos. 198p, 50589c, 128027,
		128040 and 128174
100010		
128042	9109	Feed Lifting Eccentric with two 462c,
		for 128122
128043	9112	Feed Lifting Lever
128044	9102	" " Hinge Pin
128045	9109	" Regulator for 128333
128046	9109	" Pawl with two 453c
128047	9141	" Lever with 448c
128048	9102	" " " Stud
128049	9102	" " Shaft
128050	9143	" Rod
128051	9102	" Connecting Link (left)
128052	9102	" " (right)
128053	9122	" " Hinge Bracket with 50150c
128054	9142	" " " Hinge Pin
128055	9102	" " Pin
128064	9146	Presser Bar (lower) Bushing
128065	9146	" " (upper)
128066	9146	" " Guide Bracket with
		440c
128067	9146	Presser Bar Connecting Bracket with
12000.	0110	448c and 453c
128068	9146	Presser Bar Lifter
128069	9146	" " Connecting Link
128070	9103	" " Tifting Lover
		Litting Level
128071 128072	9112 9103	Extension
128072	9103	" "Spring (flat) Tension (under thread) Bracket
128075	9147	" " Releaser
128076	9147	neieaser
128077	9103	" " Releasing Lever. " " Pin
128078	9131	" (upper thread) Releasing Pin
		(upper ameau) Releasing Pin
1040	2_9	

NO.	PLATE	NAME
128079	9103	Tension (upper thread) Bracket with
		two 447c
128080	9147	Tension (upper thread) Bracket Thread
		Eyelet (double)
128081	9131	Tension (upper thread) Bracket Thread
		Eyelet (double) Screw Washer
128081	9131	Thread (under) Take-up Stripper Screw
		Washer
128082	9147	Tension (upper thread) Releasing Shaft
		Crank with 452c
128083	9143	Tension Releasing Arm with 51818
128084	9143	" " Connecting Rod
128085	9145	Thread (under) Eyelet
128086	9147	". " Nipper Cam with 61121
120000	OLLI	and two 465c
128087		Thread (under) Nipper Cam Oil Pad
120001		(felt) for 128089
128088		Thread (under) Nipper Cam Oil Pad
120000		Holder for 128089
128089	9147	Thread (under) Nipper Cam Oil Pad
120009	9141	Holder 128088 with 128087
199000	0147	
128090	9147	Thread (under) Nipper Spring (lower)
128098	9148	Take-up Stripper Bracket
128101	9148	Inread Guard
100105	01.10	Spring
128105	9148	Thread (under) Take-up Frame Cover
100100	0140	Hinge Pin for 128298
128106	9149	Thread (upper) Controller
128107	9149	" " Thread Guide
128108	9149	
		Post
128109	9149	Thread (upper) Check Spring (left)
128110	9149	" " " (right) " " " Ad-
128111	9149	
		justing Plate
128112	9101	Thread (upper) Check Spring Regulating
		Stud
128114	9101	Thread (upper) Take-up Stripper Bracket
128116	9119	Machine Base with 304c, 307c, 448c,
		1513 _J , 27795, two each 935 _D , 42088,
		66707 and three wood screws 1½ in.
Name and the second		No. 12
128117	9145	Needle Bar Connecting Stud with 207E,
		for 128118
128118		Needle Bar Connecting Stud complete,
		for 128126, Nos. 220p, 1332p, 54716,
		128117, 128119 and 128120

NO.	PLATE	NAME
128119	9145	Needle Bar Thread Retainer for 128118
128120	9145	" " " Bracket for
		128118
128122		Feed Lifting Eccentric 128042 with 54953,
		for 128333
128126	-	Needle Bar Connecting Link 54711 with
120120		54712 and 128118
100105	0101	
128165	9121	Tension (upper thread) Releasing Shaft
		Spring
128171	9119	Belt Guard (lower) for 128173
128172	9119	" (upper) for 128173
128173		Belt Guard complete, Nos. 331D, 2273,
		63505, 128171, 128172, 743382 and
		three wood screws 1 in. No. 10
*128174		Feed Eccentric Body with two 1143c, for
		128041
128199	9122	Cylinder Thread Eyelet
128200	9122	" " Thread Guard.
128238	9148	Thread (under) Protector
128243	9143	" Take-up Frame for
		128298
128246	9148	Thread (under) Take-up Knife
128247	9148	" " Holder
	501000	with 465c
128249	9148	Thread (under) Take-up Thread Guard
		with 220p
128262	9122	Arm Rock Shaft Crank (back) with two
		50083c, for 128264
128264	9141	Crank Connecting Rod complete, Nos.
		217p, 1722e, 1723e, 54616, 54925
		55034 and 128267
*128265		Crank Connecting Rod Cap (upper) for
		128267
*128266		Crank Connecting Rod End Bearing
		(upper) for 128267
*128267		Crank Connecting Rod Head (upper) for
		128264, Nos. 51043c, 128265, 128266
		and two 171E
*128276		Cylinder with 452c, 460c, 50150c, 54664,
		128032, 128033 and two 391p
128277	9141	Cylinder Rock Shaft for 128332
128278	9144	Feed Dog, 13 teeth (16 teeth to the inch)
128281	K	Needle Bar complete, Nos. 54708 and
		128282
128282	9145	Needle Clamp with two 209r, for 128281

NO.	PLATE	NAME
	Nos.	128283 to 128285 for 128286
128283	9145	Loop Guard (needle thread)
128284	9145	" " Holder with
		51094c, 51095c and two 1607E
128285	9145	Loop Guard (needle thread) Holder
		Bracket
128286		Loop Guard (needle thread) Holder
		Bracket 128285 with 233p, 1161j, 50425p, 128283, 128284 and 128287
100007	0145	Loop Guard (needle thread) Holder
128287	9145	Spring for 128286
	Nos.	128288 to 128290 for 128291
128288		Presser Foot
128289		" Compensating Plate with
		128308
128290	9144	Presser Foot Compensating Plate Spring
		Cap
128291	9144	Presser Foot (compensating) complete,
		Nos. 337p, 34318, 128288, 128290 and
		two each 14058 and 128289
128292	9145	Seam Guide
128293	9147	Thread (under) Nipper Spring (upper)
128294	9148	" " Pull-off
128295		" " Stripper
128296		" Take-up with two 465c.
128297	9149	" " Thread Guard
400000		Bracket
128298		Thread (under) Take-up Frame complete,
100000	0140	Nos. 128105, 128243 and 128299
128299	9143	Thread (under) Take-up Frame Cover
128300	9149	with 50150c, for 128298
128301		" " (right)
128301		Throat Plate with 128303, 128304 and
120002	3144	two 229p, for ½ in. gauge, for 128278
128303	9144	Throat Plate Guide (left) for 128302,
120000	0111	128359 and 128360
128304	9144	Throat Plate Guide (right) for 128302,
		128359 and 128360
128308	9144	Presser Foot Compensating Plate Pin
		for 128289
128332		Cylinder Rock Shaft Connection 128018
		with 128038, 128041 and 128277, for
		128333

NO.	PLATE	NAME
128333	-	Cylinder Rock Shaft Connection 128332
		with 128045, 128122 and 128340
*128334		Hand Wheel for 128335
128335	9137	" and Pulley, Nos. 128334,
		128337 and two 50084c
128336	9143	Hand Wheel and Pulley Shaft for 128340
*128337		Pulley, 21/8 in. diam., for 128335
128338	9148	Thread (under) Take-up Stripper
128340		Hand Wheel and Pulley Shaft 128336
120010		with 54616
128341	9141	Cylinder End Cover for 128342
128342		Cylinder End Cover complete, Nos.
120012		128341, 128344, two 128013, three
		1231 _J and four 405 _D
*128343		Cylinder End Cover Slide (back) for
120040		128344
100044	0140	Cylinder End Cover Slide (back) 128343
128344	9142	with 54627 and 128345, for 128342
*******		
*128345		Cylinder End Cover Slide (front) for
		128344
128359	9144	Throat Plate with 128303, 128304 and
		two 229p, for $\frac{3}{16}$ in. gauge, for 128278
128360	9144	Throat Plate with 128303, 128304 and
		two 229p, for 1/4 in. gauge, for 128278
128388	9142	Hand Wheel and Pulley Shaft Flanged
		Bushing (left)
128405	9142	Looper
128406	9142	" Carrier with 1454c
128407		Needle Guard for 128409
128408		" Holder for 128409
128409	-	" " 128408 with 502251
		and 128407
200383	c 9140	Thread Unwinder Spool Rest Rod Set
		Screw for 202490
201018	c 9140	Thread Unwinder Spool Rest Set Screw
		for 225389 and 225395
201696	9140	Thread Unwinder Thread Guide Lock
		Nut for 225397
202490	7165	Thread Unwinder Spool Stand with
		200383c, for 225397
	Nos	. 225388 то 225392 гог 225397
225388	7165	Thread Unwinder Spool Rest Rod
225389	7165	" " with
		201018c, for one spool
225390	7234	
		for inverted cones

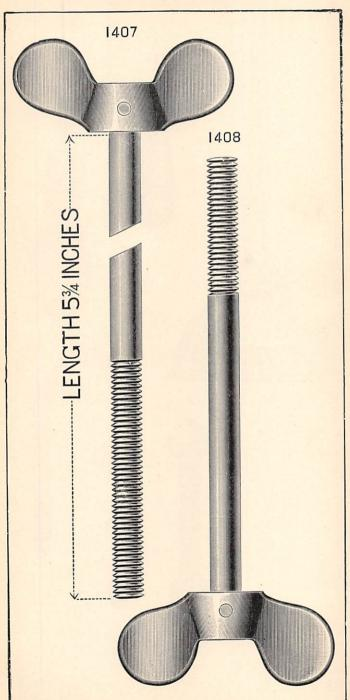
NO.	DT (mr)	
	PLATE	NAME
225391	7165	Thread Unwinder Thread Guide
225392	7165	" " Rod
225393	9140	with 208E and 225393 Thread Unwinder Thread Guide Washer
225395	7165	for 225392 Thread Unwinder Spool Rest with
		201018c (for two spools) for 225397
225397	7165	Thread Unwinder complete, for three spools, Nos. 2016961, 202490, 225388,
		225389, 225392, 225395, three 225391 and wood screws ½ in. No. 12
743382	9121	Belt Guard (upper) Lock Spring for 128173

Genuine Singer Needles and their Containers are marked with the Company's Trade Mark "SIMANCO."

Needles in Containers marked
"For Singer Machines"
are not Singer made needles.

# FOR MACHINE No. 148-5

#### PLATE 5563-FULL SIZE




From the library of: Superior Sewing Machine & Supply LLC




From the library of: Superior Sewing Machine & Supply LLC

#### PLATE 7165-ONE-SIXTH SIZE



From the library of: Superior Sewing Machine & Supply LLC



## PLATE 9101-FULL SIZE = 55034 54620 50729 55184

From the library of: Superior Sewing Machine & Supply LLC

### PLATE 9102-FULL SIZE 57069 46111 175 16276 128048 42833 25769 128051 128052

From the library of: Superior Sewing Machine & Supply LLC


# PLATE 9103-ONE-HALF SIZE

From the library of: Superior Sewing Machine & Supply LLC

# PLATE 9109-FULL SIZE

From the library of: Superior Sewing Machine & Supply LLC


#### PLATE 9112-ONE-HALF SIZE



From the library of: Superior Sewing Machine & Supply LLC

### PLATE 9117-FULL SIZE 866 50732 50997 51005 1131 50733 51004 907 50415 50076 51021 50223 50116 108 110 1144 1332 999 50999 161 177 50128 176 134 896 1364 219 203 193 208 1402 226 220 233 229 242

#### PLATE 9118-FULL SIZE




# PLATE 9119-ONE-FOURTH SIZE 128002 128136 •

From the library of: Superior Sewing Machine & Supply LLC


## PLATE 9121-FULL SIZE

From the library of: Superior Sewing Machine & Supply LLC

#### PLATE 9122-FULL SIZE



#### PLATE 9131-FULL SIZE




From the library of: Superior Sewing Machine & Supply LLC

# PLATE 9137-ONE-FOURTH SIZE

# PLATE 9140-FULL SIZE 201018 200383


From the library of: Superior Sewing Machine & Supply LLC

#### PLATE 9141-ONE-HALF SIZE



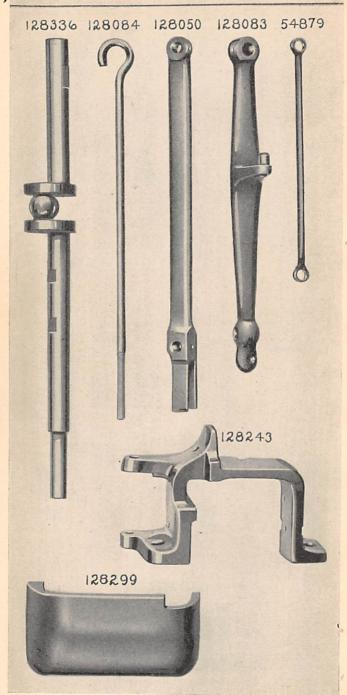
From the library of: Superior Sewing Machine & Supply LLC

#### PLATE 9142-FULL SIZE



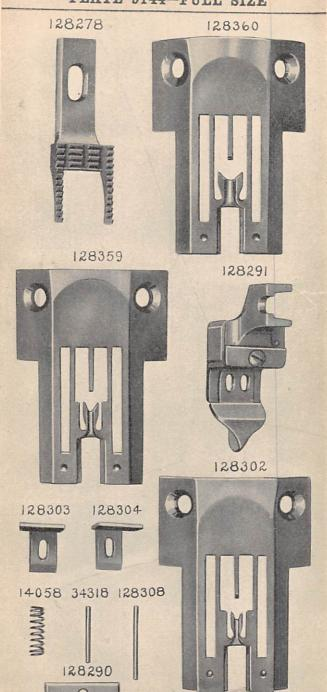
From the library of: Superior Sewing Machine & Supply LLC

#### PLATE 9143-ONE-HALF SIZE



From the library of: Superior Sewing Machine & Supply LLC

#### PLATE 9144-FULL SIZE

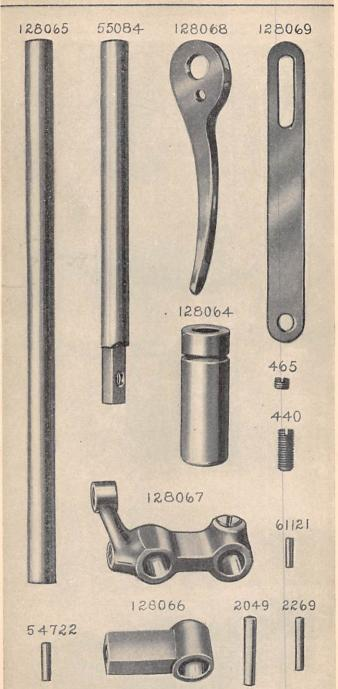


From the library of: Superior Sewing Machine & Supply LLC

### PLATE 9145-FULL SIZE 128287 51095 51094 128119 128085


From the library of: Superior Sewing Machine & Supply LLC

#### PLATE 9146-FULL SIZE



From the library of: Superior Sewing Machine & Supply LLC

#### PLATE 9147-FULL SIZE



From the library of: Superior Sewing Machine & Supply LLC

# PLATE 9148-FULL SIZE

From the library of: Superior Sewing Machine & Supply LLC

## PLATE 9149-FULL SIZE F 128300 128301

From the library of: Superior Sewing Machine & Supply LLC

